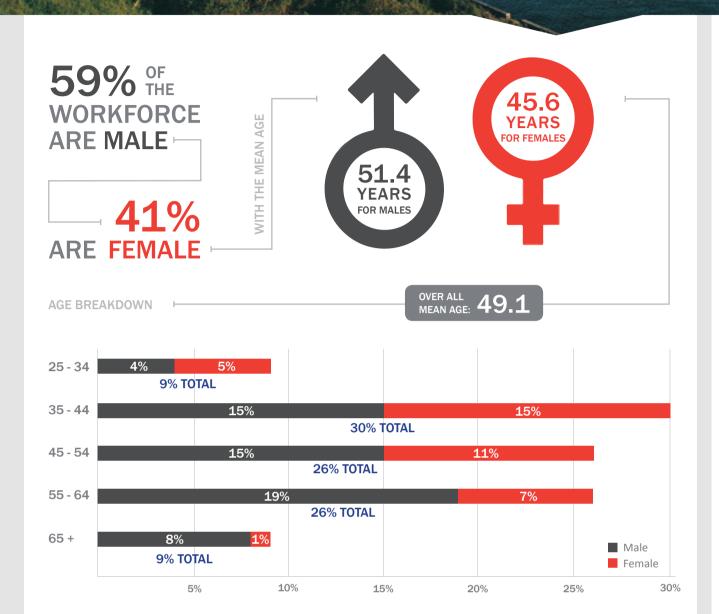


health professional solutions

GP WORKFORCE, SKILLS UPDATE AND MEDICAL PRACTICE UPDATE

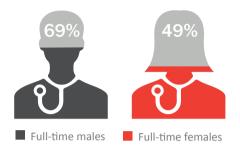
Each year RWAV conducts the GP Workforce and Skills Update and Medical Practice Update. The information we collect through surveys and our database illustrates a broad range of workforce data.

If you would like customised data for your local area please contact us: 03 9349 7800 or feedback@rwav.com.au



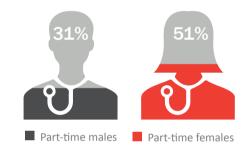
61% OF GPS SURVEYED **WORK FULL-TIME**

[AN AVERAGE OF 43.0 HOURS PER WEEK]



AND A TOTAL OF 39% WORK PART-TIME

[AN AVERAGE OF 23.8 HOURS PER WEEK]



WHICH EQUALS AN AVERAGE OF HOURS **WORKED** PER WEEK PER GP SURVEYED

Note: Total average hours for all GPs excludes on-call work. Australian Bureau of Statistics defines full-time as 35+ hours per week.

LENGTH OF TIME GPS PLAN TO REMAIN IN THEIR PROFESSION

1-3

YEARS

6%

GPs WHO REPORT REGULARLY PRACTICING PROCEDURAL SKILLS









50% OF THOSE SURVEYED **ARE AUSTRALIAN** TRAINED DOCTORS



AND 50% **ARE OVERSEAS** TRAINED DOCTORS

66% **OF GPs ARE VOCATIONALLY REGISTERED*** *Note: Data does not include GP Registrars.

OVERSEAS TRAINED DOCTORS

COME FROM THE FOLLOWING TOP 5 COUNTRIES:

INDIA **PAKISTAN**

7.8%

UK

16%

5-10

YEARS

YEAR

2%





3-5

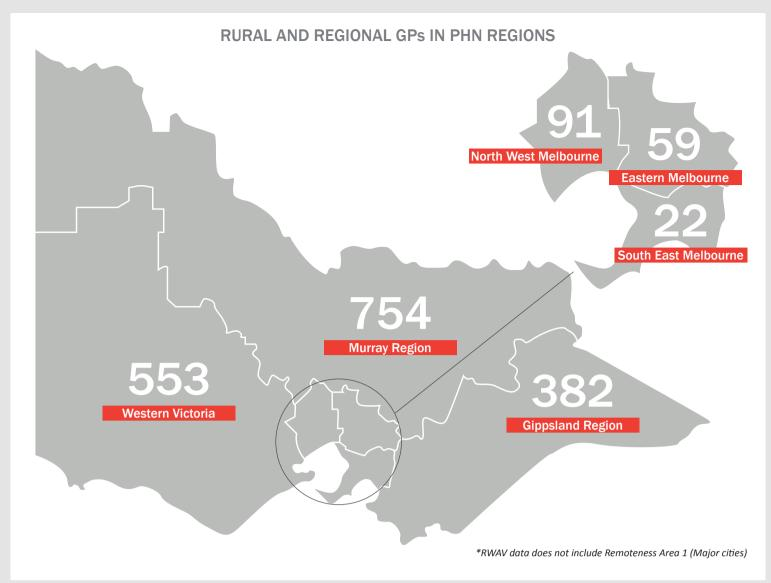
YEARS

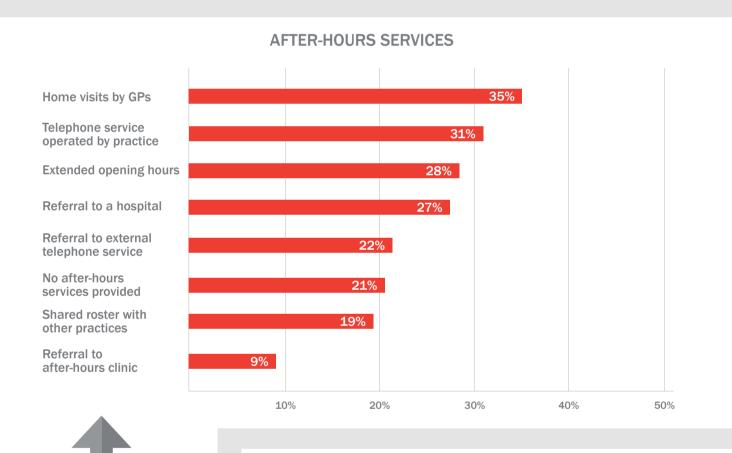
11%

SRI LANKA

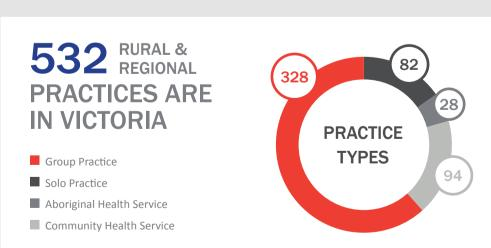
5% 4.7% 5.2%

BANGLADESH 3.9%

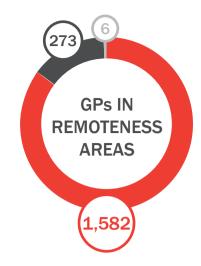




A proportion of practices operate multiple after-hours service models including extended hours, shared rosters, phone services and home visits to name a few.







AS WELL AS A TOTAL OF 532 PRACTICES

